Section A

Answer **all** questions in this section.

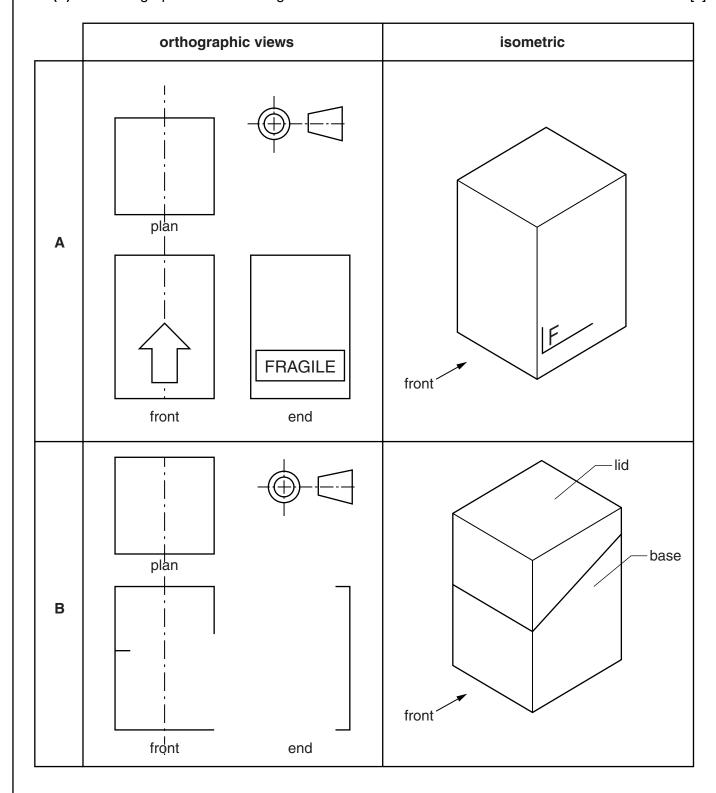
A1 The drawings below show two designs for boxes made from card. In the spaces provided complete:

(a) the isometric drawing of design A;

[6]

(b) the orthographic views of design B.

[4]



(a)	The word FRAGILE is printed on a self-adhesive vinyl label and attached to State two reasons why self-adhesive vinyl is suitable for this application.	design	A .
	1		
			[1]
	2		
			[1]
(b)	The lid for design B lifts off the base. Use a sketch and notes to show a desi lid to lift off the base.	gn that a	allows the [2]
			For Examiner's use
	ſ		

0445/23	Oct/Nov 2016	1 houi

А3	The box in design A is divided	into four equal parts	by slotting together two	pieces of corrugated card.
----	---------------------------------------	-----------------------	--------------------------	----------------------------

(a) (i) Complete the planometric drawing below of the two pieces of corrugated card slotted together at right angles.

Á	

(ii) The two pieces of corrugated card which make the divider are shown below.

Draw the slots required to join the card at right angles.



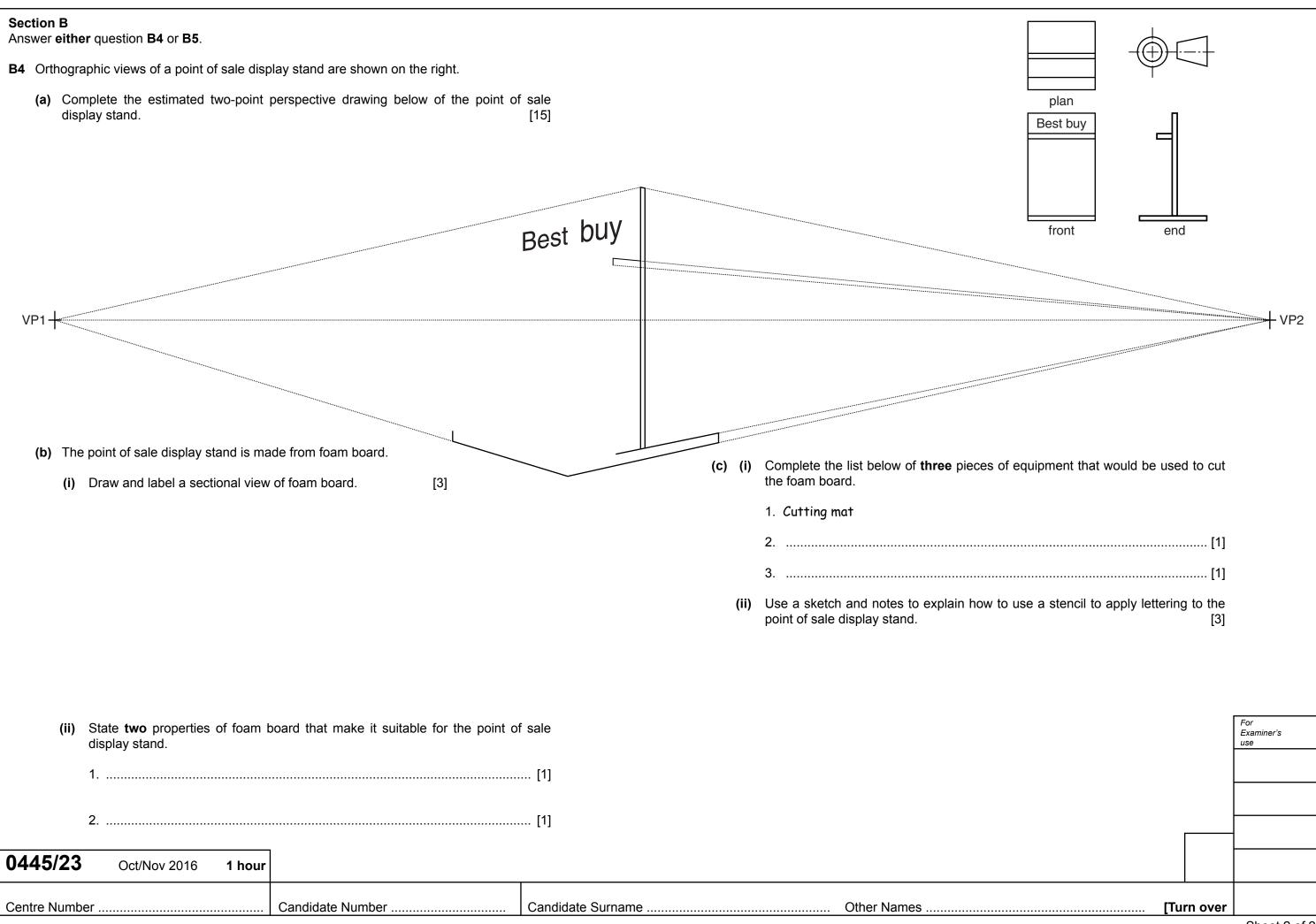


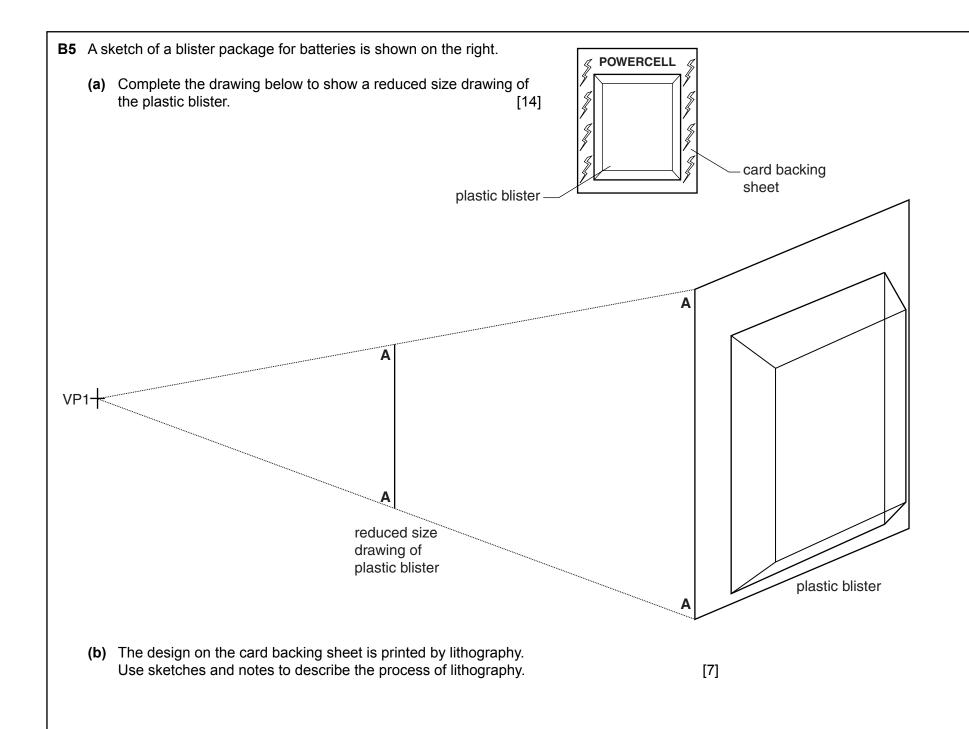
[3]

(b) The box in design **B** is available in three sizes. The 2015 sales of each size is shown below.

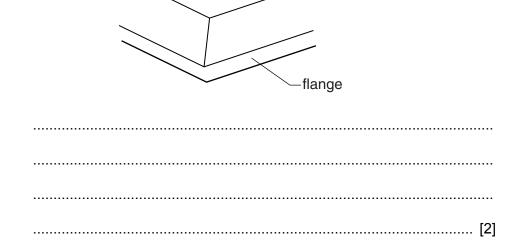
	large	medium	small
sales	1200	600	900

Draw a bar chart to show the sales of the different size boxes. Use labels to enhance the appearance of the drawing.





(c) Explain why the flange is needed on the plastic blister.



(d) Use a sketch and notes to show a modification to the card backing sheet that will allow the blister package to hang on a rack. [2]