

Cambridge IGCSE[™]

CANDIDATE NAME							
CENTRE NUMBER				CANDII NUMBE			

3 6 7 3 2 5 7 4 2 0

ENGLISH AS A SECOND LANGUAGE

0510/12

Paper 1 Reading and Writing (Core)

October/November 2021

1 hour 30 minutes

You must answer on the question paper.

No additional materials are needed.

INSTRUCTIONS

- Answer all questions.
- Use a black or dark blue pen.
- Write your name, centre number and candidate number in the boxes at the top of the page.
- Write your answer to each question in the space provided.
- Do **not** use an erasable pen or correction fluid.
- Do not write on any bar codes.
- Dictionaries are not allowed.

INFORMATION

- The total mark for this paper is 60.
- The number of marks for each question or part question is shown in brackets [].

This document has 16 pages. Any blank pages are indicated.

Read the article about chocolate, and then answer the following questions.

Chocolate

When we hear the word 'chocolate', we probably think of the food that comes in the shape of a bar, or perhaps as individual sweets in a box. But over the time that humans have known about chocolate, it has typically been appreciated as a drink, and sugar didn't have anything to do with it!

Chocolate comes from cacao trees. They began spreading east from their original location in South America. This is the exact opposite to coffee trees, which were originally found in Ethiopia in Africa, and then travelled westwards. Cacao trees currently grow best in countries that lie within 10 degrees either side of the Equator, due to the combination of year-round moisture, heat and shade found there. However, in some areas, climate change is beginning to affect the growth of these trees.



Cacao trees live for decades, but one issue for any farmer is that trees take years to become productive. By the time they do, the trees will be covered in flowers. Plants with flowers have to be pollinated, or fertilised, before they can produce fruit. Many are pollinated by bees, or sometimes butterflies or wasps. But in the case of cacao trees, this function is performed by a tiny fly. When flowers are pollinated, the trees go on to produce fruit – the oval-shaped cacao pods.

Each pod contains cacao 'beans', which are the seeds used in chocolate production. There are between 20 and 60 seeds, each about as big as an olive, inside one pod. The seeds are surrounded by a milky-white substance, called the pith. The whole pod is quite tough, but can still be affected by black pod disease. This can kill individual pods and spread to the whole tree if not treated. Pods are typically harvested twice a year although the trees can produce pods all year round. Cacao harvesting is labour intensive, as pods are still gathered by hand.

The precious cacao seeds are carefully transported to factories for processing. They are cleaned and roasted and the outer shell is removed, leaving behind the part known as the nib to be collected. Various heating and cooling methods are then used to produce a substance called cocoa mass, but after all these stages, each tree's harvest results in a surprisingly small amount of cocoa mass. This can be treated to make natural cocoa powder and cocoa butter, or the mass can be turned into solid chocolate by adding ingredients like sugar. A technique that is often used to process cocoa powder further was developed in the 1880s by a Dutch chemist. He came up with a way of making cocoa powder so that it tastes more strongly of chocolate, as it is rather bitter in its natural state. The process also makes it darker in colour, which is why some bakery recipes list 'Dutch cocoa' in their ingredients.

When you buy a bar of chocolate, following certain steps will keep it tasting good for longer. Ideally, keep it in a cool, dry place. You should also know that as chocolate picks up strong smells, it should be kept in an air-tight container. This will keep your chocolate edible for up to a year. If you need to store it for longer, first place it in the fridge for 24 hours to help to preserve its texture, then put it in a freezer for up to eighteen months. Once it is frozen, it will need to be taken out of the freezer and left to reach room temperature so you can enjoy this treat at its best.

1	What form of chocolate has been most commonly enjoyed throughout its history?	[1]
2	On which continent were cacao trees first found?	
3	Which type of insect is needed in order for cacao trees to produce fruit?	[1]
		[1]
4	What is a seed compared with in terms of its size?	[1]
5	How often are the pods picked from cacao trees?	[1]
6	Which part of the seed is kept after the roasting process?	
7	What changes are made to cocoa powder by a method that was invented in the 1880s? Give two details.	
8	What is the recommended maximum time to keep chocolate frozen?	F41
		[1] otal: 9]
	I II	iai. J

Read the article about three people (**A–C**) who are interested in photography. Then answer Question **9(a)–(h)**.

Why I love photography

Three young people tell us about their hobby

A Vikki

I've been taking photos for as long as I can remember. I really think it helps me show my creative side. As digital photography has become common, and cameras have got smaller and more powerful, what was once an expensive hobby has become something that large numbers of people regularly enjoy. I'm lucky enough to have a top-of-the-range camera now. Of course, I didn't have anything expensive at first, but I still got a huge amount of enjoyment from my first simple camera, and that's what got me interested. There have been some displays from really famous photographers in the city where I live, and although I love looking at their pictures, I try not to let them influence me too much. I think it's important to focus on taking pictures in my own way – that's what keeps things interesting for me!

B Tomas

I really love photography, and being creative with my images. I can take pictures of almost anything and make them look better by managing settings on my camera or using computer software. It's really fun, although I think my approach is a bit more advanced than the typical things most people do for social media posts. People are also constantly taking pictures to boast about what they're doing! I'm more serious about my hobby. When I want to take pictures, mostly at weekends, I pack up my camera and go and plan my shots carefully. I'm not someone who takes hundreds of photos hoping that one will be good. I know taking pictures is something I do well, and it might sound strange, but this has made me feel that I can take on all sorts of other challenges too, like sports, for example.

C Sasha

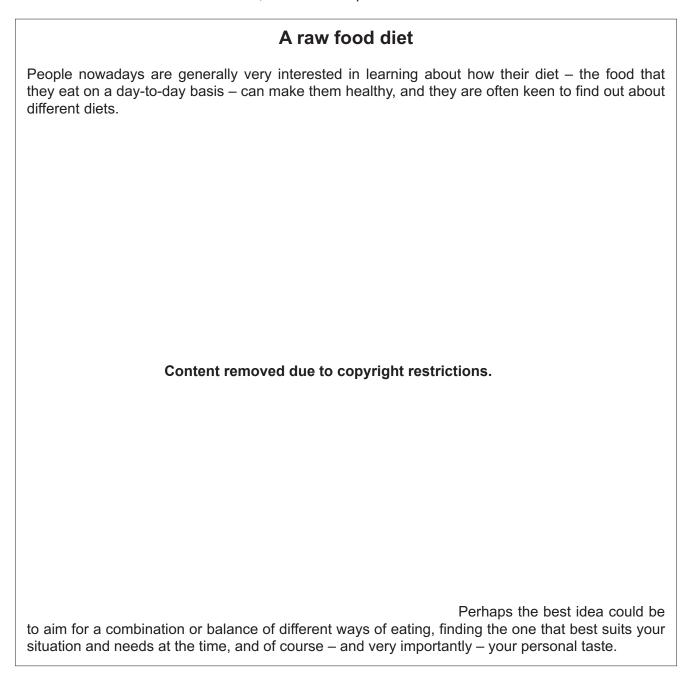
I have a passion for photography for various reasons. Firstly, photos tell stories about places people have been to, or things they've done. I'm sure my friends get a much clearer idea of what I've been doing when I show them my photos. People say 'a picture paints a thousand words' after all! Photography has also helped open my mind by encouraging me to consider common objects in new and unexpected ways, as I like taking pictures from unusual angles, or strange close-ups — things people don't expect. I read a lot about famous photographers, and the more I read, the more I'm amazed at the different styles, ideas and techniques. There are more than enough to keep me busy! If you're interested in taking up photography as a hobby, I'd say the best thing to do is to just get out there and start taking pictures of different things as soon as you can!

9 For each question, write the correct letter A, B or C on the line.

Which person ...

(a)	explains how taking good photos has improved their confidence?	[1]
(b)	says that taking photos helps them think about everyday things differently?	[1]
(c)	mentions that changes in camera design have made photography more popular?	[1]
(d)	explains how they use photos to give people a better understanding of their experiences?	[1]
(e)	says that they avoid copying the style of other photographers?	[1]
(f)	mentions enjoying the technical side of photography?	[1]
(g)	says that using a basic camera gave them pleasure when they started out?	[1]
(h)	suggests that there is still a lot they can learn from experts in the subject?	[1]
		[Total: 8]

Read the article about a raw food diet, and then complete the notes.



You are going to give a talk about a raw food diet to your class at school. Prepare some notes to use as the basis for your talk.

Make short notes under each heading.

10	Advantages of a raw food diet:
	Example: healthy
	•
	•
	•
11	Disadvantages of a raw food diet:
	•
	•
	•
	•[4]

[Total: 7]

12 Read the article written by a man who went away for an adventure weekend.

Write a summary about the preparations that he made for the adventure weekend AND the benefits he got from this adventure.

Your summary should be about 80 words long (and no more than 90 words long). You should use your own words as far as possible.

You will receive up to 6 marks for the content of your summary and up to 6 marks for the style and accuracy of your language.

My adventure weekend

By Oleg Jansson


I love going away for short trips of two or three days. It's easy to imagine how great it would be to have a longer adventure holiday – a few weeks sailing across an ocean, or hiking through a jungle, for example – but you can still have an adventure even if you only have a much shorter time to spare. You can spend one or two nights sleeping outdoors and do something like climb a mountain or go surfing. The possibilities are endless!

There's a mountain a few hours away from the city where I live, which I've always wanted to climb. I had a free weekend, so I decided to go for it and made a list of the things I would need to take. At the end of the week, I set off after work. After a long drive, I reached the campsite which I had booked for the weekend. While I was having a meal at the café there, I chatted to some of the other campers. There was one really interesting person I met who I'm definitely going to keep in touch with.

The next morning, I must admit, I was feeling a little nervous. I set off early to allow me time to get to the top and back down before it got too dark. There were various routes up the mountain, but I'd already chosen one which most suited my level of fitness. Only yesterday, I'd been in the office, my head full of work. But on the mountain, I realised that being in a different place was helping me to feel much calmer. I reached the top, and was grateful for the energy food bars I'd put in my rucksack. The climb had been really steep, but I loved having a physical challenge. Then I headed back down to the campsite where I enjoyed the best sleep I've had in ages. The next day, I packed up, ready to return home. My adventure was over, but I knew I'd soon be planning another one!

[Total: 12]





13 You recently took part in a talent show organised at your school. You came second, and you won some prize money.

Write an email to your friend about the experience.

In your email, you should:

- describe what you did in the talent show
- explain how you felt about the experience
- say what you have decided to do with your prize money.

The pictures above may give you some ideas, and you can also use some ideas of your own.

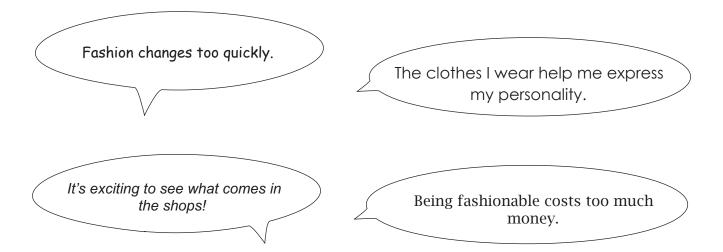
Your email should be between 100 and 150 words long.

You will receive up to 6 marks for the content of your email, and up to 6 marks for the language used.

• • • • • • • • • • • • • • • • • • • •

14 In class, you have recently been talking about fashion and clothes, and now your teacher has asked you to write an article about fashion.

Here are some comments from your classmates:



Write an article for your teacher, giving your views.

The comments above may give you some ideas, and you can also use some ideas of your own.

Your article should be between 100 and 150 words long.

You will receive up to 6 marks for the content of your article, and up to 6 marks for the language used.

BLANK PAGE

BLANK PAGE

BLANK PAGE

Permission to reproduce items where third-party owned material protected by copyright is included has been sought and cleared where possible. Every reasonable effort has been made by the publisher (UCLES) to trace copyright holders, but if any items requiring clearance have unwittingly been included, the publisher will be pleased to make amends at the earliest possible opportunity.

To avoid the issue of disclosure of answer-related information to candidates, all copyright acknowledgements are reproduced online in the Cambridge Assessment International Education Copyright Acknowledgements Booklet. This is produced for each series of examinations and is freely available to download at www.cambridgeinternational.org after the live examination series.

Cambridge Assessment International Education is part of the Cambridge Assessment Group. Cambridge Assessment is the brand name of the University of Cambridge Local Examinations Syndicate (UCLES), which itself is a department of the University of Cambridge.