In	NIVERSITY OF CAMBRIDGE INTER ternational General Certificate of Sec	NATIONAL EXAMINATIONS	www.papacambro
CANDIDATE NAME			
CENTRE NUMBER		CANDIDATE NUMBER	
MATHEMATICS			0580/12
Paper 1 (Core)			May/June 2011
			1 hour
Candidates answe	r on the Question Paper.		
Additional Material	s: Electronic calculator Mathematical tables (optional)	Geometrical instruments Tracing paper (optional)	

READ THESE INSTRUCTIONS FIRST

Write your Centre number, candidate number and name on all the work you hand in.

Write in dark blue or black pen.

You may use a pencil for any diagrams or graphs.

Do not use staples, paper clips, highlighters, glue or correction fluid.

DO NOT WRITE IN ANY BARCODES.

Answer all questions.

If working is needed for any question it must be shown below that question.

Electronic calculators should be used.

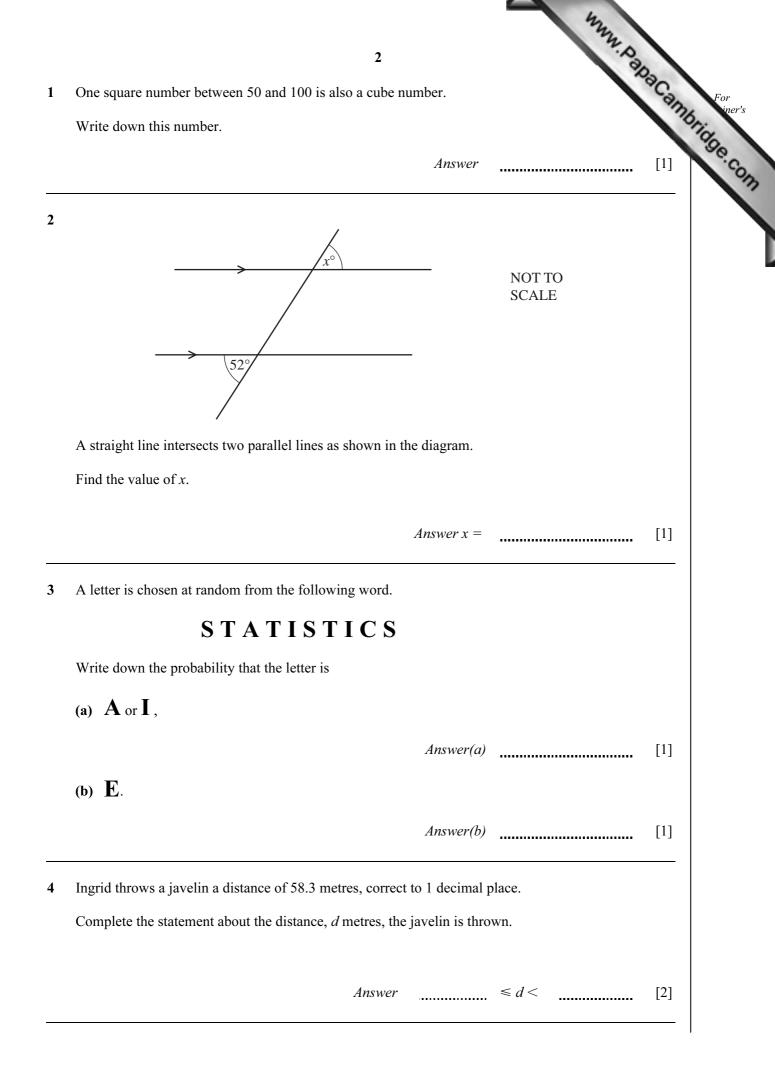
If the degree of accuracy is not specified in the question, and if the answer is not exact, give the answer to three significant figures. Give answers in degrees to one decimal place. For π , use either your calculator value or 3.142.

At the end of the examination, fasten all your work securely together.

The number of marks is given in brackets [] at the end of each question or part question. The total of the marks for this paper is 56.

This document consists of ${\bf 11}$ printed pages and ${\bf 1}$ blank page.






5 Show that
$$1\frac{5}{9} \div 1\frac{7}{9} = \frac{7}{8}$$

Write down all the steps in your working.

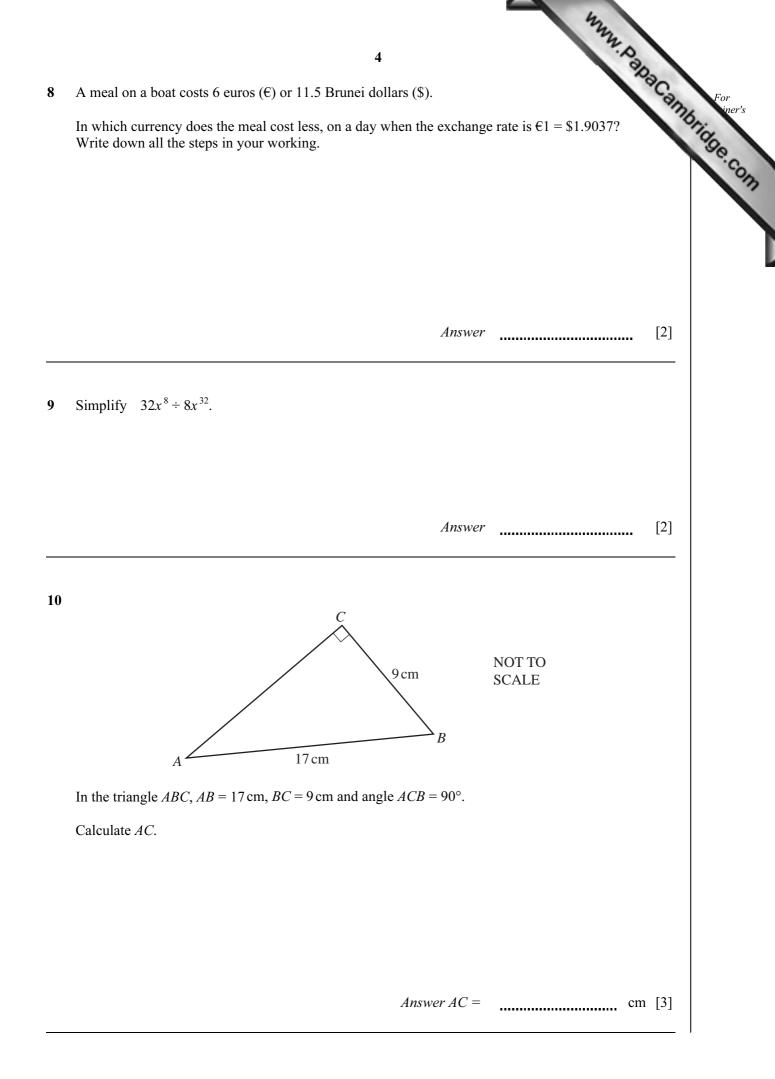
Answer



Answer [2]

www.PapaCambridge.com

3



11 The table shows the opening and closing times of a café.

The table shows	the opening	and closing	5 times of a ca	ıfé.		47.7	W. PapaCai	For iner's
	Mon	Tue	Wed	Thu	Fri	Sat	Sun	orida
Opening time	0600	0600	0600	0600	0600	<i>(a)</i>	0800	Com
Closing time	2200	2200	2200	2200	2200	2200	1300	

(a) The café is open for a total of 100 hours each week. Work out the opening time on Saturday.


> Answer(a) [2]

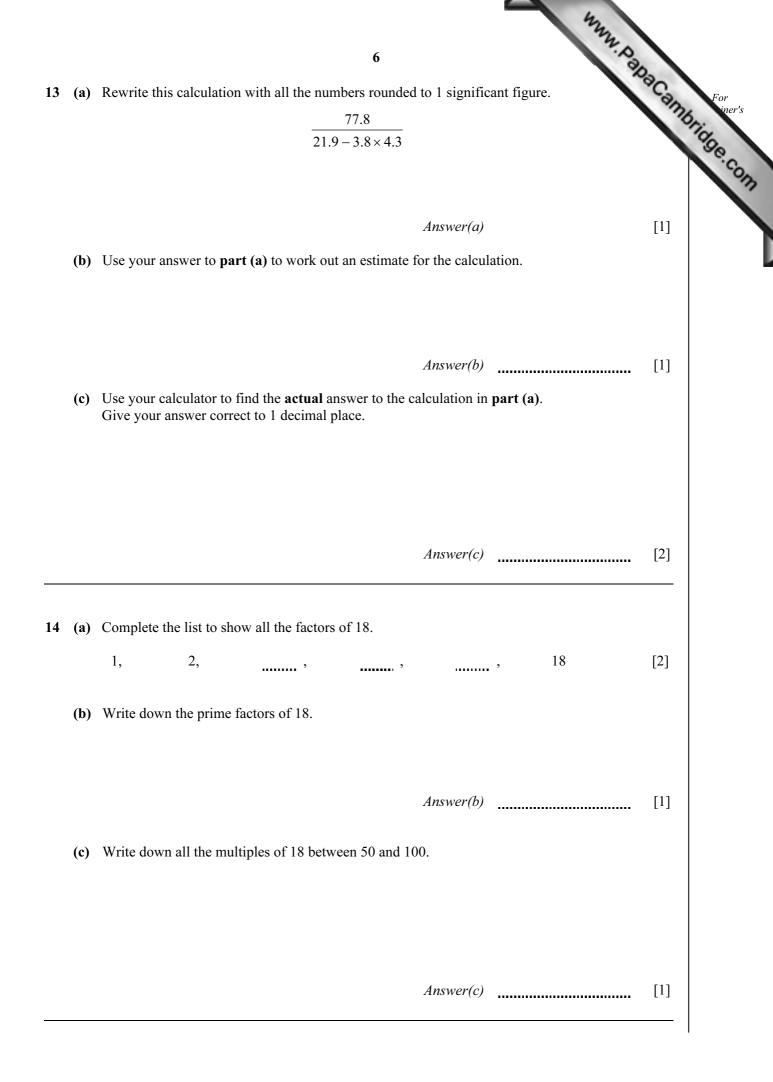
(b) The owner decides to close the café at a later time on Sunday. This increases the total number of hours the café is open by 4%. Work out the new closing time on Sunday.

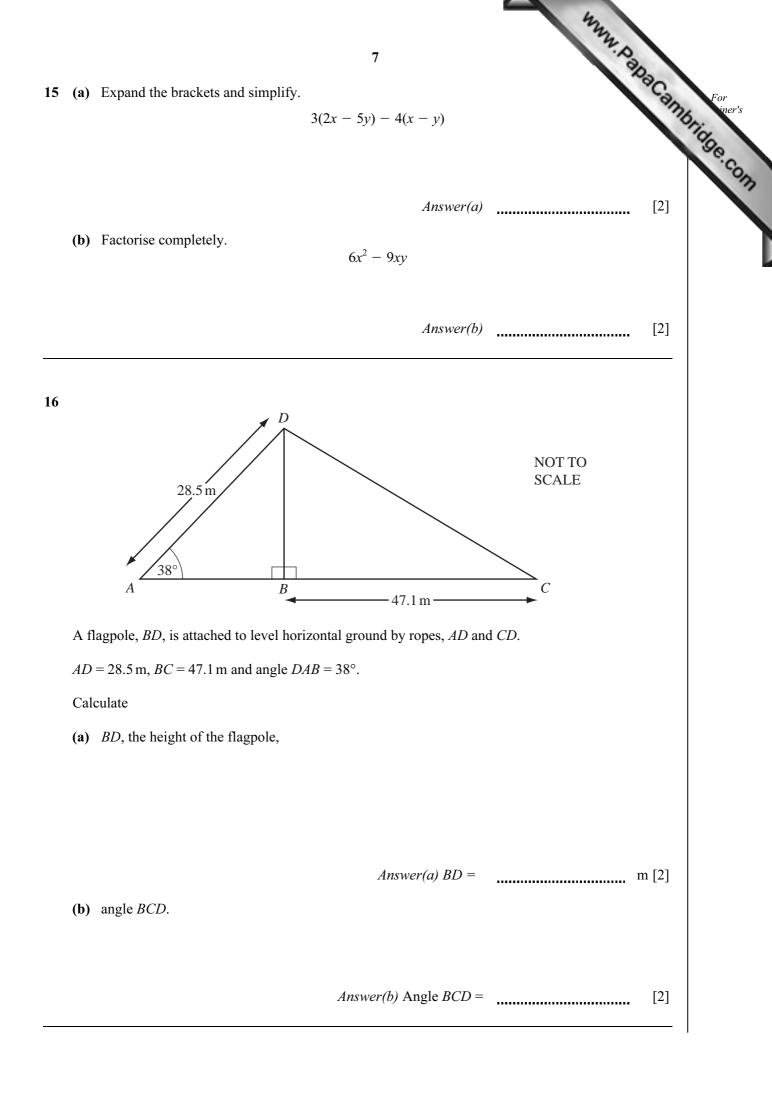
> Answer(b) [1]

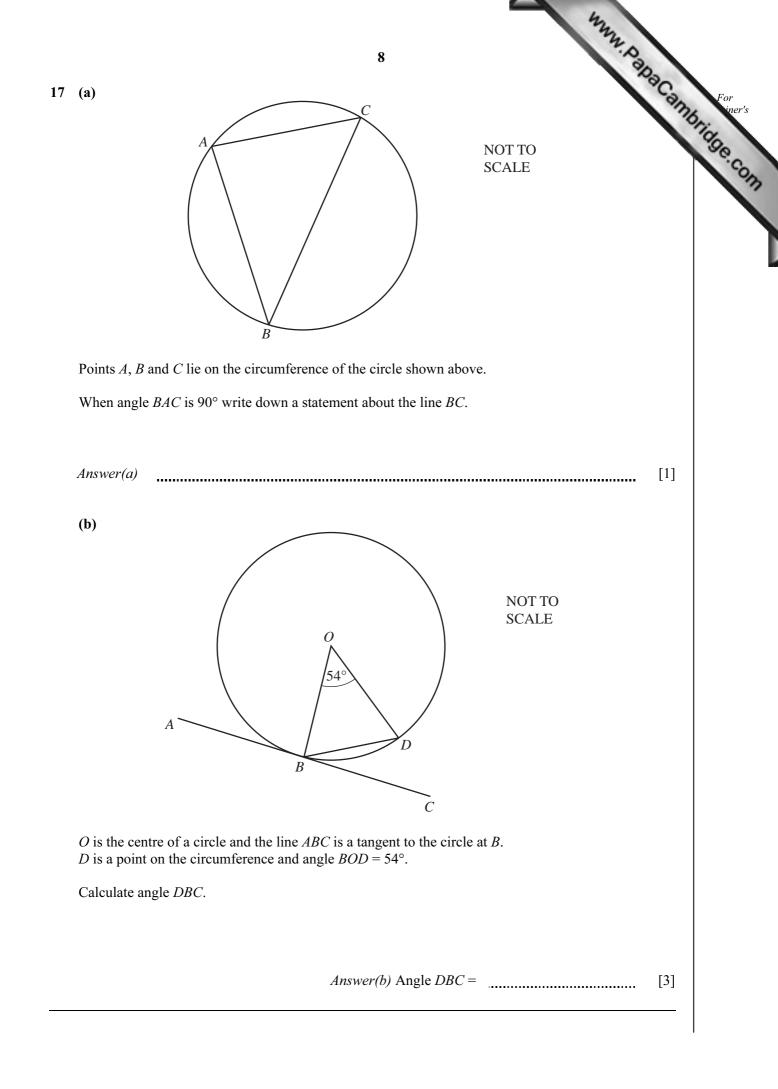
12
$$\overrightarrow{AB} = \begin{pmatrix} 3 \\ -1 \end{pmatrix}$$
 and $\overrightarrow{BC} = \begin{pmatrix} -5 \\ 4 \end{pmatrix}$

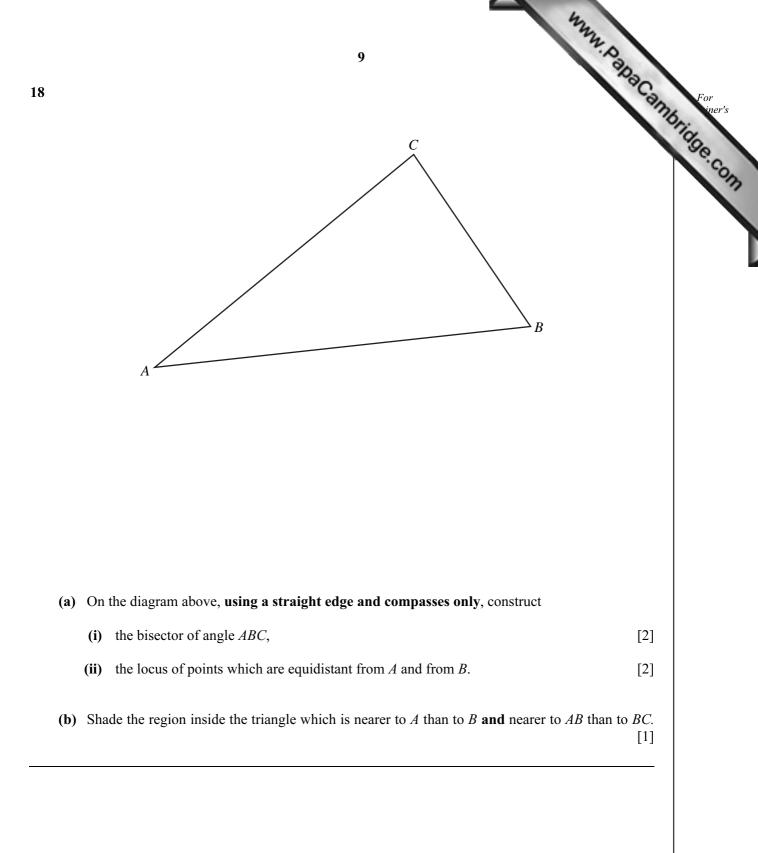
(a) Find \overrightarrow{AC} . You may use the grid below to help if you wish.



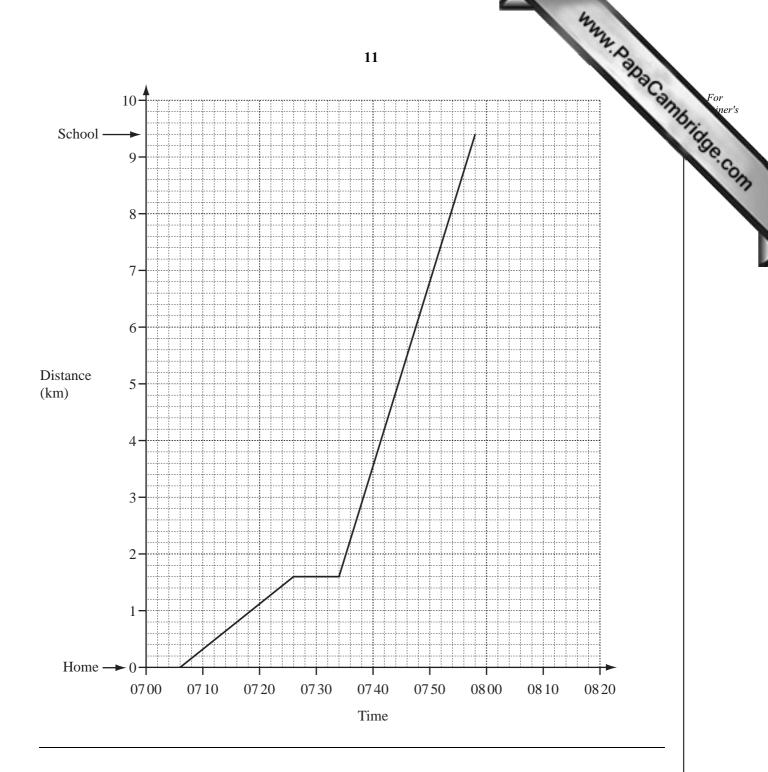








			42	
			10	
19	(a)		e travel graph on the opposite page shows Joel's journey to his school. walks to the bus stop and waits for the bus, which takes him to the school.	amb
		(i)	10 e travel graph on the opposite page shows Joel's journey to his school. walks to the bus stop and waits for the bus, which takes him to the school. How long did Joel wait for the bus?	
		(ii)	Answer(a)(i) min [1] Find the distance from the bus stop to the school.	1
		()		
			Answer(a)(ii) km [1]]
	(b)		I's sister, Samantha, leaves home 14 minutes later than Joel to cycle to the same school. cycles at a constant speed and arrives at the school at 0816.	
		(i)	On the grid, show her journey. [1]]
		(ii)	At what time did the bus pass Samantha?	
			Answer(b)(ii) [1]]
		(iii)	How far from the school was she when the bus passed her?	
			Answer(b)(iii) km [1]]
		(iv)	How many minutes after Joel did Samantha arrive at the school?	
			Answer(b)(iv) min [1]]





BLANK PAGE

Permission to reproduce items where third-party owned material protected by copyright is included has been sought and cleared where possible. Every reasonable effort has been made by the publisher (UCLES) to trace copyright holders, but if any items requiring clearance have unwittingly been included, the publisher will be pleased to make amends at the earliest possible opportunity.

University of Cambridge International Examinations is part of the Cambridge Assessment Group. Cambridge Assessment is the brand name of University of