



Cambridge International Examinations

Cambridge International General Certificate of Secondary Education

CANDIDATE NAME				
CENTRE NUMBER		CANDIDATE NUMBER		

CAMBRIDGE INTERNATIONAL MATHEMATICS

0607/13

Paper 1 (Core) October/November 2015

45 minutes

Candidates answer on the Question Paper.

Additional Materials: Geometrical Instruments

READ THESE INSTRUCTIONS FIRST

Write your Centre number, candidate number and name on all the work you hand in.

Write in dark blue or black pen.

Do not use staples, paper clips, glue or correction fluid.

You may use an HB pencil for any diagrams or graphs.

DO NOT WRITE IN ANY BARCODES.

Answer all the questions.

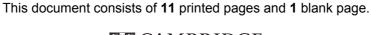
CALCULATORS MUST NOT BE USED IN THIS PAPER.

All answers should be given in their simplest form.

You must show all the relevant working to gain full marks and you will be given marks for correct methods even if your answer is incorrect.

The number of marks is given in brackets [] at the end of each question or part question.

The total number of marks for this paper is 40.





Formula List

Area, A, of triangle, base b, height h. $A = \frac{1}{2}bh$

Area, A, of circle, radius r. $A = \pi r^2$

Circumference, C, of circle, radius r. $C = 2\pi r$

Curved surface area, A, of cylinder of radius r, height h. $A = 2\pi rh$

Curved surface area, A, of cone of radius r, sloping edge l. $A = \pi r l$

Curved surface area, A, of sphere of radius r. $A = 4\pi r^2$

Volume, V, of prism, cross-sectional area A, length l. V = Al

Volume, V, of pyramid, base area A, height h. $V = \frac{1}{3}Ah$

Volume, V, of cylinder of radius r, height h. $V = \pi r^2 h$

Volume, V, of cone of radius r, height h. $V = \frac{1}{3}\pi r^2 h$

Volume, V, of sphere of radius r. $V = \frac{4}{3}\pi r^3$

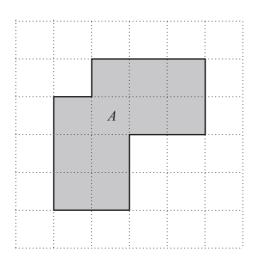
Answer all the questions.

1 Work out.

 $5 \times 20 \div 4$

Answer [1]

2 (a)




Shape A is drawn on a 1cm square grid.

Find the **perimeter** of shape A.

cm	[1]
C	m

(b) On the grid below, draw a different shape which has the same **area** as shape A.

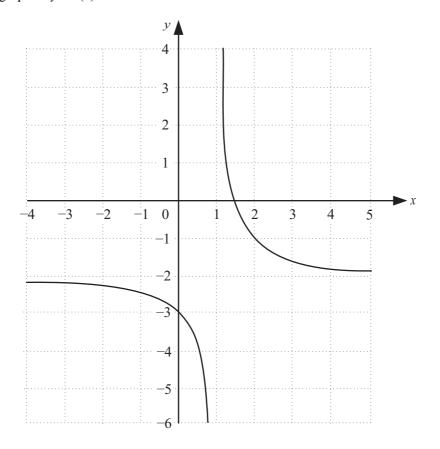


[2]

3	(a)	Write down the value of $(-2)^3$.	
		Answer(a)	[1]
	(b)	Simplify.	
		$\frac{-2 - (-8)}{2 + 8}$	
		Give your answer as a fraction in its lowest terms.	
		Answer(b)	[2]
4	A fa	armer picks a bunch of grapes. writes down A the colour of the grapes	
		 B the number of grapes C the weight of the grapes D which plant the grapes were picked from. 	
	(a)	Which one of A , B , C or D is discrete data?	
		Answer(a)	 [1]
	(b)	Which one of A , B , C or D is continuous data?	
		Answer(b)	[1]

5		i began a race at 1005. finished the race at 160s	5.					
	(a)	How many hours did N	iki take to comp	plete the race?				
				Answer(a)			h	[1]
	(b)	The distance of the race	was 42 km.					
		Work out Niki's averag	e speed.					
				Answer(b)			km/h	[1]
6	Fro	m this list write down the	e irrational num	ıber.				
		5	$\sqrt{7}$	$\frac{2}{9}$	$\sqrt{9}$	7		
				Answer				[1]

7 The diagram shows the graph of y = f(x).

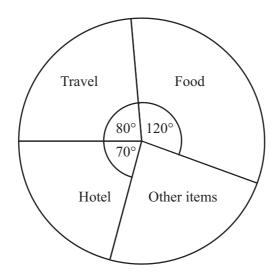


Write down the equations of the two asymptotes of the graph.

Answer	
	[2]

8	The total	aget of	a halidar		P720
0	The total	COSt OI	a nonuav	/ was i	D/2U.

The pie chart shows how this money was spent.



NOT TO SCALE

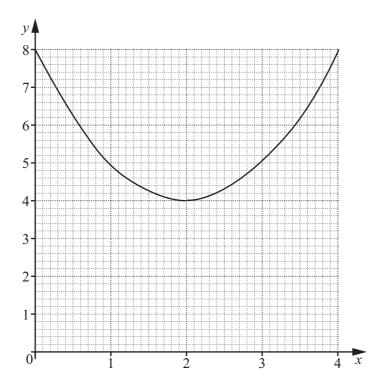
Find the amount of money spent on

(a) food,

Answer (a) \$	 [2]
() +	 [-]

(b) other items.

9

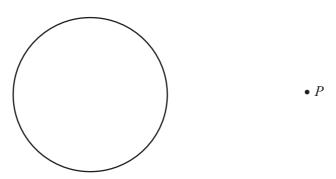


The diagram shows the graph of $y = x^2 - 4x + 8$ for $0 \le x \le 4$.

Write down the equation of the line of symmetry of this graph.



10



Draw the tangents from P to the circle.

[1]

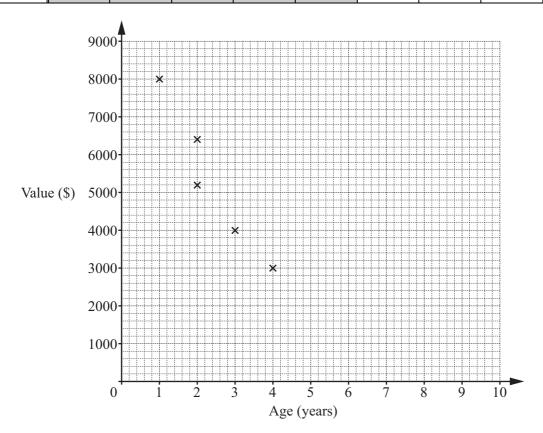
	9	
11 (a) Simplify.		
(i) $3x-5+2x-12$		
(ii) $4 \times d \times 2 \times d$	Answer(a)(i)	[2]
(iii) $\frac{x}{3} - \frac{x}{6}$	Answer(a)(ii)	[1]
(b) Factorise completely.	Answer(a)(iii)	[2]
$6ab - 8a^2$ (c) Solve the following equation.	Answer(b)	[2]
x + 8 = 15 (d) Solve the inequality. $6x < 4x + 11$	$Answer(c) x = \dots$	[1]

Answer(d)

[2]

12 Data has been collected about the age (years) and the value (to the nearest \$100) of the cars owned by a class of University students.

Age (years)	1	2	2	3	4	4	5	7	8
Value (\$)	8000	6400	5200	4000	3000	2100	1700	1200	800



(a) Complete the scatter diagram.

The first five points have been plotted for you.

[2]

(b) What type of correlation is shown on the scatter diagram?

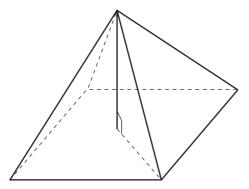
Answer(b) [1]

(c) The mean age is 4 years. The mean value is \$3600.

Draw the line of best fit on your diagram.

[2]

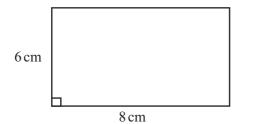
13 The base of this pyramid is a square of side 5 m. It has perpendicular height 12 m.



Work out the volume of the pyramid.

Answer m ³	[3]]
-----------------------	-----	---

14 A rectangle has sides 6 cm and 8 cm.



NOT TO SCALE

Work out the length of a diagonal of this rectangle.

Answer	cm	[2]

BLANK PAGE

Permission to reproduce items where third-party owned material protected by copyright is included has been sought and cleared where possible. Every reasonable effort has been made by the publisher (UCLES) to trace copyright holders, but if any items requiring clearance have unwittingly been included, the publisher will be pleased to make amends at the earliest possible opportunity.

To avoid the issue of disclosure of answer-related information to candidates, all copyright acknowledgements are reproduced online in the Cambridge International Examinations Copyright Acknowledgements Booklet. This is produced for each series of examinations and is freely available to download at www.cie.org.uk after the live examination series.

Cambridge International Examinations is part of the Cambridge Assessment Group. Cambridge Assessment is the brand name of University of Cambridge Local Examinations Syndicate (UCLES), which is itself a department of the University of Cambridge.