

	UNIVERSITY OF CAMBRIDGE INTERNATIONAL EXAMINA International General Certificate of Secondary Education	ATIONS ATIONS
CANDIDATE NAME		
CENTRE NUMBER	CANDIDAT	E
CO-ORDINAT	ED SCIENCES	0654/31

Paper 3 (Extended)

October/November 2011 2 hours

Candidates answer on the Question Paper.

No Additional Materials are required.

READ THESE INSTRUCTIONS FIRST

Write your Centre number, candidate number and name on all the work you hand in. Write in dark blue or black pen.

You may use a soft pencil for any diagrams, graphs, tables or rough working.

Do not use staples, paper clips, highlighters, glue or correction fluid.

DO NOT WRITE IN ANY BARCODES.

Answer all questions. A copy of the Periodic Table is printed on page 24.

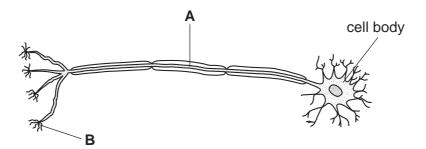
At the end of the examination, fasten all your work securely together. The number of marks is given in brackets [] at the end of each question or part question.

For Exam	iner's Use
1	
2	
3	
4	
5	
6	
7	
8	
9	
Total	

This document consists of 24 printed pages.



1 (a) Fig. 1.1 shows a motor neurone.



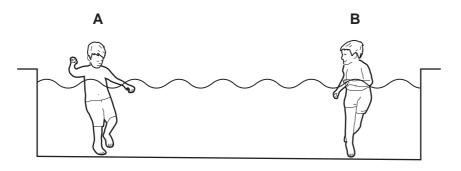


(i) On Fig. 1.1, draw **one** arrow to show the direction in which a nerve impulse travels. [1] (ii) Name the part of the nervous system in which the cell body of the motor neurone is found. [1] (iii) Explain how the parts of the motor neurone labelled A and B adapt the neurone for its function. Α В [4] (b) Almost all cells in the body have a nucleus which contains DNA. (i) Outline the function of DNA. [2] (ii) State how the quantity of DNA in the nucleus of a motor neurone would differ from the quantity of DNA in the nucleus of a gamete.

.....

[1]

2 (a) Fig. 2.1 shows two children playing in a swimming pool.





Child A makes some small waves on the surface of the water.

(i) In 10 seconds, 5 complete waves pass by child **B** who is standing in the same pool.

Calculate the frequency of the water waves.

Show your working.

[1]

For Examiner's Use

(ii) The waves in the pool are transverse waves.

Explain how a transverse wave differs from a longitudinal wave. Draw a diagram if it helps your answer.

[2]

10 m Fig. 2.2 A boy has a mass of 50 kg. He climbs from the pool to the top of the slide. When he slides down and reaches the bottom of the slide, his speed is 12 m/s. Calculate the kinetic energy of the boy as he reaches the bottom of the slide. State the formula that you use and show your working. formula used working [2] (c) The boy then climbs to the top of another water slide which is 20 m high. (i) When the boy is at the top of the slide, does his weight differ from his weight at the top of the 10 m slide? Explain your answer. [1]

(b) The top of a water slide is 10 m above the water in the pool. This is shown in Fig. 2.2.

(ii) Suggest how the kinetic energy of the boy at the bottom of the 20 m slide may differ from his kinetic energy at the bottom of the 10 m slide. Examiner's

Explain your answer.

•••••	 •••••	 	 	 	
	 	 	 	 	[1]

(d) The mass of water in the pool is 50 000 kg. The specific heating capacity of water is 4200 J/kg °C. The water is heated from 20 °C to 25 °C.

Calculate the energy needed to heat the water.

State the formula that you use and show your working.

formula used

working

[3]

For

Use

5

For Examiner's Use

3 The manufacture of ammonia and of sulfuric acid are two important industrial processes.

Fig. 3.1 is a simplified diagram of the type of reaction vessel which is used in both processes.

reactant gases

Fig. 3.1

- (a) The manufacture of ammonia and of sulfuric acid both involve reversible redox reactions which require a catalyst.
 - (i) State the purpose of a catalyst.
 - [1]
 - (ii) The reactant gases required to make ammonia are nitrogen and hydrogen.

Explain why the exit gas stream contains all three of these gases.

[2]

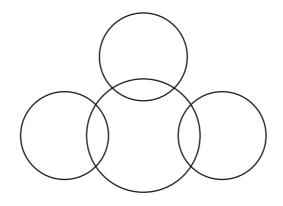
(iii) The equation below shows one of the reactions involved in the manufacture of sulfuric acid. The equation is not balanced.

Balance the equation.

$$SO_2 + O_2 \implies SO_3$$
 [1]

(iv) Name the substance which is oxidised in the reaction in (iii).

- (b) Complete the bonding diagram below to show
 - the chemical symbols of the elements in a molecule of ammonia,
 - the arrangement of the outer electrons of each atom.



[3]

For Examiner's

Use

(c) Ammonia reacts with dilute nitric acid to make the salt ammonium nitrate.

 $NH_3 + HNO_3 \longrightarrow NH_4NO_3$

A student makes a solution containing ammonium nitrate by mixing solutions **A** and **B** as shown in Fig. 3.2.

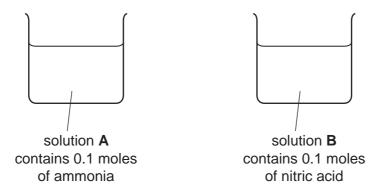


Fig. 3.2

The student then leaves the solution of ammonium nitrate to evaporate completely.

(i) Calculate the mass in grams of ammonium nitrate crystals that she will obtain.

Show your working. [relative atomic masses, *A*_r: N=14; O=16; H=1]

(ii) The formula of the ammonium ion is NH_4^+ .

Deduce the formula of the nitrate ion.

Show how you obtained your answer.

.....[2]

.....

[2]

4 (a) Fig. 4.1 shows a 230 V 60 W light bulb.

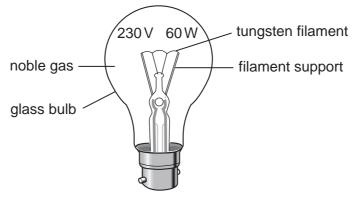


Fig. 4.1

When the light bulb is switched on, the tungsten filament glows white hot at a temperature of 2400 °C.

Explain how thermal energy from the hot tungsten filament is transferred to the rest of the light bulb.

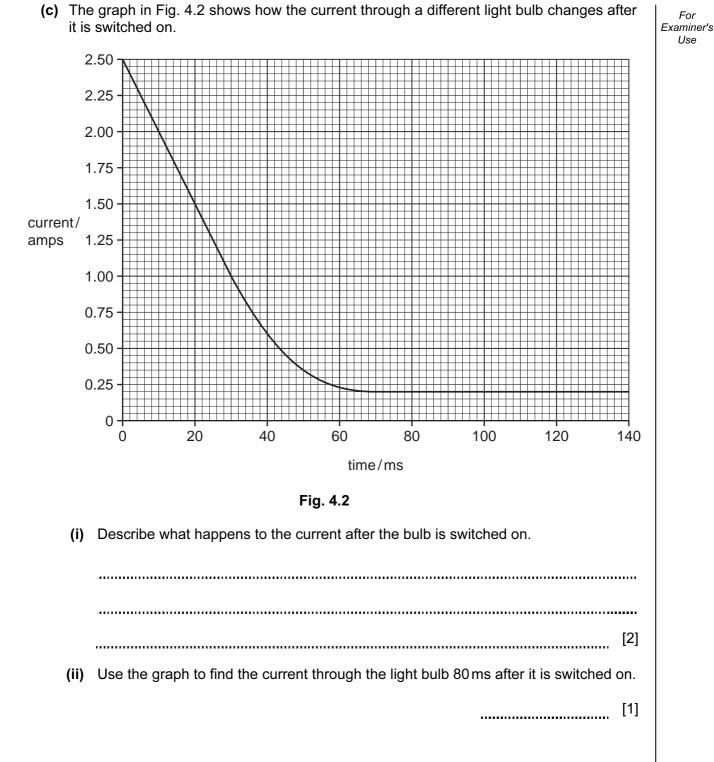
[3]

(b) Light bulbs like this are not efficient at converting electrical energy into light energy.

Calculate the percentage efficiency of a 60 W light bulb if 54 W of power is lost from the bulb as heat.

Show your working.

% efficiency = ____ [2]



(iii) The voltage supplied to the bulb is 230 V.

Calculate the power of this light bulb 80 ms after it is switched on.

State the formula that you use and show your working.

formula

working

.....[2]

For Examiner's Use

(d) A lamp with a resistance of 1000Ω when lit is connected in parallel with another lamp with a resistance of 2000Ω when lit.

Calculate the combined resistance of these two lamps.

State the formula that you use and show your working.

formula

working

[3]

5 Diamonds, sapphires and rubies are found in the Earth's crust and are valuable as industrial materials and for making jewellery.

For Examiner's Use





(a) (i) Name the substance from which diamonds are made and explain why this substance is an example of an element and **not** a compound.

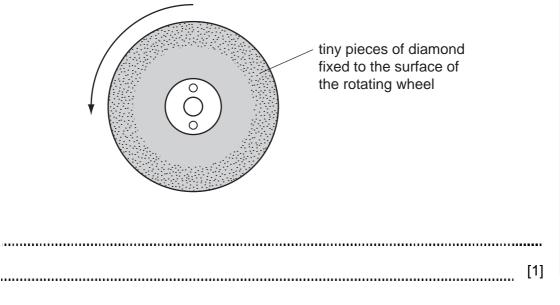
substance ______ [3]

(ii) The main compound in sapphires and rubies is aluminium oxide.

Explain briefly, in terms of their structures and the energy needed to separate their atoms, why diamond and aluminium oxide are both very hard solids at room temperature.

- [2]
- (iii) Sapphires and rubies for use in jewellery must be cut and polished by grinding them on a rotating wheel.

Suggest why the surface of the rotating wheel is covered with small pieces of diamond.



(b) Aluminium may be obtained by the electrolysis of a molten mixture containing aluminium ions, Al^{3+} , and oxide ions, O^{2-} .

Fig. 5.1 shows a simplified diagram of this process.

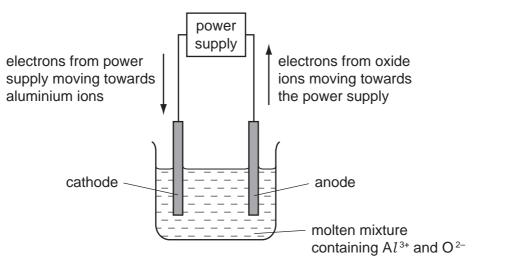


Fig. 5.1

When the circuit is completed, electrons move in the directions shown in Fig. 5.1 and ions are converted into uncharged atoms at the surfaces of the electrodes.

(i) Explain briefly why oxygen atoms are formed at the anode and **not** the cathode.

(ii) Explain why, when six electrons move around the circuit, two aluminium atoms and three oxygen atoms are formed.

[Turn over

6 (a) Table 6.1 shows some information about enzymes found in the human alimentary canal.

For Examiner's Use

Complete the table.

Table 6.1

enzyme	one site of production	substrate	product
	salivary glands		
			amino acids
	pancreas		fatty acids and glycerol

[4]

(b) Describe how the small intestine is adapted for the efficient absorption of digested nutrients.

			[2]
	•••••		
(c)	The	e nutrients absorbed in the small intestine are transported in the blood to the liver.	
	(i)	Name the blood vessel that transports blood from the small intestine to the liver.	
			[1]
	(ii)	The liver converts any excess amino acids to a nitrogenous waste product.	
		Name this waste product.	[1]
	(iii)	Name the organs that excrete this waste product.	
			[1]

- (d) The liver converts excess glucose in the blood into glycogen. The glycogen is then stored in cells in the liver. Glycogen is an insoluble polysaccharide.
 - (i) Using your knowledge of osmosis, suggest why liver cells store glycogen and not glucose.

[2]
(ii) When body cells need glucose, liver cells convert some of their stored glycogen back into glucose. The cells then release the glucose into the blood.
Explain fully why body cells need glucose.
[3]

7 (a) Fig. 7.1 shows a speed-time graph for the performance of an athlete in a race.

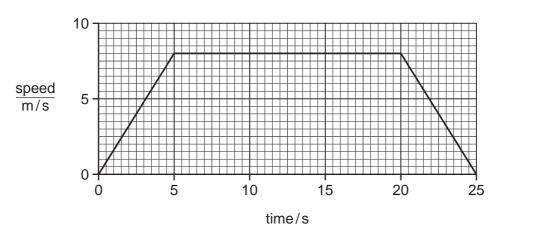


Fig. 7.1

Calculate the distance the athlete travelled between 0 and 25 seconds.

Show your working.

[3]

For Examiner's Use

(b) Another athlete in the race has a mass of 70 kg. Her initial forward acceleration was $1.5 \,\text{m/s}^2$.

Calculate the force needed to give this acceleration.

State the formula that you use and show your working.

formula

working

(c)	The power output of the athlete is 600 W.	For Examiner's
	Calculate the amount of work done by the athlete over 5 seconds.	Use
	Show your working.	
(d)	After the race, the athletes are sweating. The sweat evaporates from the surface of their skin.	
	Describe the process of evaporation in terms of particles.	
	[3]	
		1

8 (a) Table 8.1 shows some properties of three solid elements **A**, **B** and **C**.

Table 8.1

element	density	electrical conductivity
A	low	high
В	low	low
С	high	high

One of the elements in Table 8.1 is a transition metal.

Suggest and explain which element, **A**, **B** or **C**, has properties that are typical of a transition metal.

element _____ explanation _____[1]

(b) The diagram in Fig. 8.1 is a common way of showing how the atoms are arranged in a small cross-section of a metallic element.

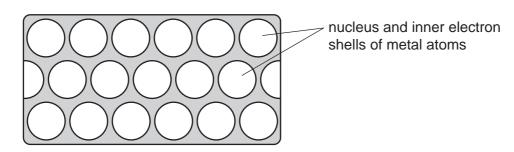


Fig. 8.1

(i) State briefly what the shaded area between the atoms in Fig. 8.1 represents.

[1]

(ii) A metal such as copper is malleable because layers of atoms slip past one another when a force is applied to the metal.

Explain why bronze, an alloy of copper and tin, is **less** malleable than copper. You should draw a simple diagram to help you to answer this question.

.....

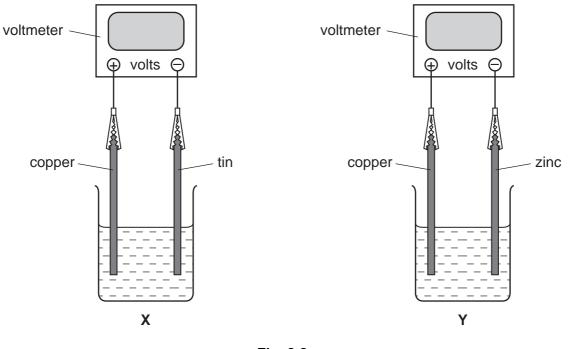
.....

For Examiner's Use

[3]

(c) Fig. 8.2 shows two electrical cells, **X** and **Y**, in which copper is used as one of the electrodes. The same electrolyte is used in both cells.

For Examiner's Use





The relative reactivity of the three metals involved in these cells is shown below.

zinc (most reactive)

tin

copper (least reactive)

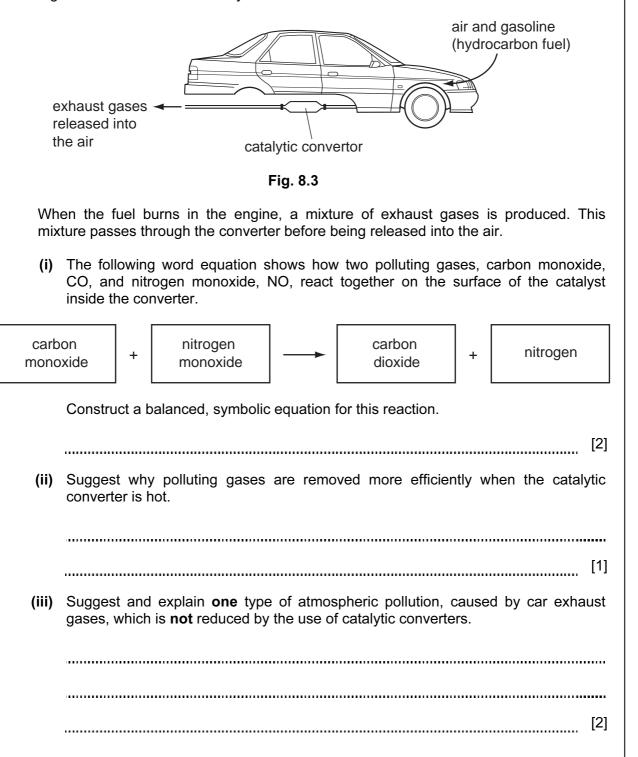
Explain which cell has the lower voltage.

cell ______explanation ______[2]

(d) Catalytic converters are used in the exhaust systems of modern cars to reduce air pollution.

For Examiner's Use

Fig. 8.3 shows where the catalytic converter is located in a car.



For Examiner's Use

[3]

9 The golden lion tamarin, *Leontopithecus rosalia*, is a species of monkey that lives in forests in Brazil. Its diet includes fruits and nectar from trees. Its predators include snakes, bamboo rats and owls.



(a) (i) In the space below, construct a food web including golden lion tamarins.

(ii) Using your knowledge of energy flow through food chains, explain why predators such as owls are usually rarer than the prey on which they feed. [2]

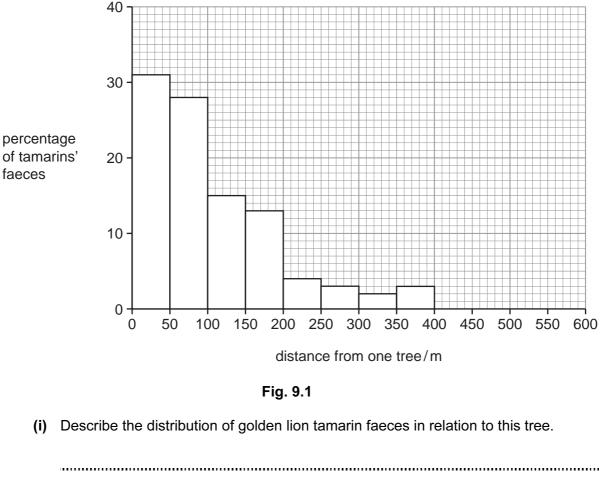
(b) Golden lion tamarins are important for the dispersal of seeds from many different species of trees. They eat the fruits and then egest the seeds in their faeces.

23

Examiner's

An investigation was carried out into the distances that golden lion tamarins dispersed seeds from trees.

Fig. 9.1 shows the results of a study in which the distances of the tamarins' faeces from one tree were measured.



[2] (ii) Suggest how the dispersal of seeds away from the tree in golden lion tamarin faeces could benefit the young plants that grow from the seeds. [3]

	0	⁴ H	Helium 2	00	Ne	Neon 10	40	Ar	Argon 18	84	Кr	Krypton 36	131	Хе	Xenon 54		Rn	Radon 86			175	Lu	Lutetium 71		۲	Lawrencium 103						
	١١			19	Ľ	Fluorine	35.5	Cl	Chlorine 17	80	Ŗ	Bromine 35	127	I	lodine 53		At	Astatine 85			173	Υb	Ytterbium 70		No	Nobelium 102						
	N			16	0	Oxygen 8	32	S	Sulfur 16	79	Se	Selenium 34	128	Te	Tellurium 52		Ро	Polonium 84			169	Tn	Thulium 69			Mendelevium 101						
	>			14	z	Nitrogen 7	31	٩	Phosphorus 15	75	As	Arsenic 33	122	Sb	Antimony 51	209	Bi	Bismuth 83			167	Еr	Erbium 68		Fm	Fermium 100						
	≥			12	u Ч	Carbon 6	28	Si	Silicon 14	73	Ge	Germanium 32	119	Sn	Tin 50	207	Pb	Lead 82			165	Ю	Holmium 67		Es	Einsteinium 99						
	≡			1	ß	Boron 5	27	١٧	Aluminium 13	70	Ga	Gallium 31	115	In	Indium 49	204	LΙ	Thallium 81			162	Dy	Dysprosium 66		Ç	Californium 98						
											Zn	Zinc 30	112	ပိ	Cadmium 48	201	Hg	Mercury 80			159	Ч	Terbium 65			Berkelium 97						
Group											64	Cu	Copper 29	108	Ag	Silver 47	197	Au	Gold 79			157	Gd	Gadolinium 64		Cm	Curium 96					
Group	-															59	ïz	Nickel 28	106	Pd	Palladium 46	195	Ł	Platinum 78			152	Eu	Europium 63		Am	Americium 95
Gr																			59	ပိ	Cobalt 27	103	Rh	Rhodium 45	192	Ir	Iridium 77			150	Sm	Samarium 62
		- I	Hydrogen 1							56	Fe	lron 26	101	Ru	Ruthenium 44	190	Os	Osmium 76				Pm	Promethium 61		dN	Neptunium 93						
										55	Mn	Manganese 25		ц	Technetium 43	186	Re	Rhenium 75			144	PN	Neodymium 60			Uranium 92						
										52	ບັ	Chromium 24	96	Мо	Molybdenum 42	184	3	Tungsten 74			141	Pr	Praseodymium 59		Ра	Protactinium 91						
										51	>	Vanadium 23	93	qN	Niobium 41	181	Та	Tantalum 73			140	မီ	Cerium 58	232	Th	Thorium 90						
										48	F	Titanium 22	91	Zr	Zirconium 40	178	Ħf	Hafnium 72			_			nic mass	bol	nic) number						
										45	Sc	Scandium 21	89	≻	Yttrium 39	139	La	Lanthanum 57 *	227	Actinium 89 †	corioo	10 100 Actingial corrige		a = relative atomic mass	X = atomic symbol	b = proton (atomic) number						
				1		~		~	sium	40	ca	Calcium	88	Sr	Strontium 3	137	Ba	Barium	226	Radium Radium		מווחר	, nu .	, B	×	ق ٦						
	=			6	Be	Beryllium 4	24	Mg	Magnesium 12	4	0	20 Cal			38 38		_	56 B		88	44			co	×							

Permission to reproduce items where third-party owned material protected by copyright is included has been sought and cleared where possible. Every reasonable effort has been made by the publisher (UCLES) to trace copyright holders, but if any items requiring clearance have unwittingly been included, the publisher will be pleased to make amends at the earliest possible opportunity.

University of Cambridge International Examinations is part of the Cambridge Assessment Group. Cambridge Assessment is the brand name of University of Cambridge Local Examinations Syndicate (UCLES), which is itself a department of the University of Cambridge.

24